EPIC® CONNECTORS HDD Series

The HDD series machined contact inserts are designed for a large number of contacts in narrow spaces.

These inserts fit into the HBE Series housings which are standard with fixed levers.

HDD 24 Series 397 HDD 42 Series 399 HDD 72 Series 403 HDD 108 Series 407 HDD 144 Series 411 HDD 216 Series 413

877-799-5277 • www.lappcanada.com

395

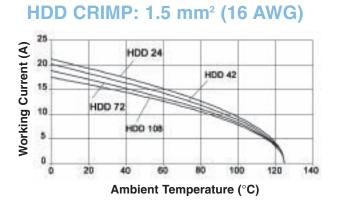
 877-799-5277 • www.lappcanada.com
 Image: Constant of Steven Engineering, Inc. • 230 Ryan Way, South San Francisco, CA 94080-6370 • General Inquiries: (800) 670-4183 • www.stevenengineering.com
 395

EPIC® CONNECTORS HDD Series

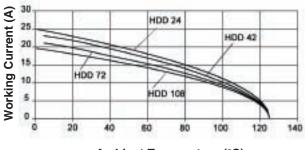
TECHNICAL DATA

Inserts: Number of Contacts:	24, 42, 72, 108, 144, 216 (+PE)	Pollution Level: Test Voltage:	2 2.5 kV
Rated Voltage:	VDE: 250V EPIC HDD 24 - 216 UL: 600V EPIC HDD 24 - 216	Termination Type:	Crimp termination: 0.14 - 2.5mm ² AWG: 22 - 14
	CSA: 600V EPIC HDD 24 - 216	Temperature Range:	-40°C to 125°C
Rated Current:	VDE: 10A EPIC HDD 24 - 216 UL: 8.5A EPIC HDD 24 - 216 CSA: 10A EPIC HDD 24 - 216	Contacts: Contact Resistance: Mating Cycles:	Copper alloy, silver plated/ gold plated <2mOhm 100 (higher mating cycles depends on the application)

HDD INSERTS TECHNICAL DATA: DERATING CURVES



HDD CRIMP: 2.5 mm² (14 AWG)



Ambient Temperature (°C)

MATING COMPONENTS

HDD Plugs & Receptacles fit into EPIC[®] HBE Housings. A quick reference for the mating components is shown. Diagrams are located in

396

89

the HBE Section of the catalog. Please note that metric parts are available.

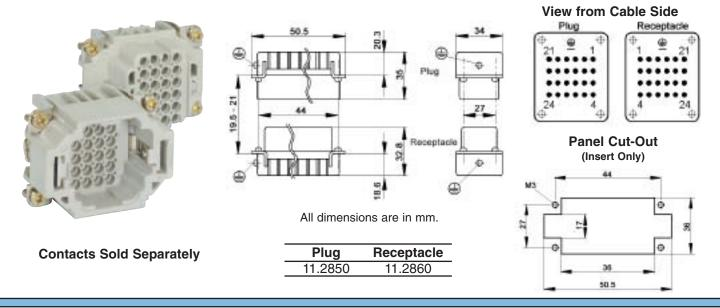
Specifications:DIN 43652Temperature Range:-40°C to +125°C			Protection class: Material:	IP65 Aluminum alloy	y, powder coated
Standard Grey Coating (NEMA 4)			EP Black (Coating (NEM	IA 4X)
PG	NPT	METRIC	PG	NPT	METRIC



EPIC[®] CONNECTORS HDD 24 Plugs & Receptacles




CRIMP TERMINATED: MACHINE CONTACT INSERTS



MACHINE CONTACTS: DIAMETER 1.6 MM





-	21.8	-
-		-



	Bags of 100										
		Silv	ver	Go	bld	Stripping	Cross Section				
mm ²	AWG	Pin	Socket	Pin	Socket	Length (mm)	Characteristic				
0.14 - 0.37	26 - 22	13.1620	13.1630	13.1625	13.1635	8	1				
0.5	20	13.1621	13.1631	13.1626	13.1636	8	2				
0.75 - 1.0	18	13.1622	13.1632	13.1627	13.1637	8	3				
1.5	16	13.1623	13.1633	13.1628	13.1638	8	4				
2.5	14	13.1624	13.1634	13.1629	13.1639	5.8	5				

Part number= 1 contact



MATING COMPONENTS

HDD 24 Plugs & Receptacles fit into EPIC[®] HBE 6 Housings. A quick reference for the mating components is shown. Diagrams are located in the HBE Section of the catalog (Page 278). Please note that metric parts are available.

877-799-5277 • www.lappcanada.com



EPIC® CONNECTORS HBE 6 Housings: Single Lever on Base for HDD 24 Inserts





Dust Cover- 10.0165

HOODS

STANDARD PROFILE										
Position of	Size of	f Entry	Standard G	irey Coating	Black Co	oating (EP)				
Cable Entry	PG	NPT	PG Part #	NPT Part #	PG Part #	NPT Part #				
Top Entry	13.5	1/2"	10.0110	10.0110 NP	70.0216	70.0216 NP				
	16	1/2"	10.0210	10.0210 NP	70.0210	70.0210 NP				
Side Entry	13.5	1/2"	10.0120	10.0120 NP	70.0236	70.0236 NP				
	16	1/2"	10.0220	10.0220 NP	70.0230	70.0230 NP				
	HIGH PROFILE									
Position of	Size of	f Entry	Standard G	irey Coating	Black Coating (EP)					
Cable Entry	PG	NPT	PG Part #	NPT Part #	PG Part #	NPT Part #				
Top Entry	21	3/4"	70.0202	70.0202 NP	70.0212	70.0212 NP				
	29	1"	70.0204	70.0204 NP	70.0214	70.0214 NP				
Side Entry	21	3/4"	70.0222	70.0222 NP	70.0232	70.0232 NP				
	29	1"	70.0224	70.0224 NP	70.0234	70.0234 NP				



PANEL MOUNT BASES

Description	Standard Grey Coating	Black Coating (EP)	
Without Dust Cover	10.0030	70.0025	
With Dust Cover	10.0040	70.0045	

Dust Cover- 10.0150





SURFACE MOUNT BASES **STANDARD PROFILE**

# of	Size o	f Entry	Standard G	irey Coating	Black Coating (EP)		
Entries	PG	NPT	PG Part #	NPT Part #	PG Part #	NPT Part #	
2 Entries	16	1/2"	10.0060	10.0060 NP	70.0080	70.0080 NP	
1 Entry	16	1/2"	10.0050	10.0050 NP	70.0070	70.0070 NP	
2 Entries with	16	1/2"	10.0090	10.0090 NP	70.0180	70.0180 NP	
dust cover	-	-	-	-	-	-	
1 Entry with	16	1/2"	10.0070	10.0070 NP	70.0170	70.0170 NP	
dust cover	-	-	-	-	-	-	



# of	Size o	f Entry	Standard G	irey Coating	Black Coating (EP)		
Entries	PG	NPT	PG Part #	NPT Part #	PG Part #	NPT Part #	
2 Entries	21	3/4"	70.0062	70.0062 NP	70.0082	70.0082 NP	
	29	1"	70.0064	70.0064 NP	70.0084	70.0084 NP	
1 Entry	21	3/4"	70.0052	70.0052 NP	70.0072	70.0072 NP	
	29	1"	70.0054	70.0054 NP	70.0074	70.0074 NP	
2 Entries with	21	3/4"	70.0162	70.0162 NP	70.0182	70.0182 NP	
dust cover	29	1"	70.0164	70.0164 NP	70.0184	70.0184 NP	
1 Entry with	21	3/4"	70.0152	70.0152 NP	70.0172	70.0172 NP	
dust cover	29	1"	70.0154	70.0154 NP	70.0174	70.0174 NP	



Dust Cover- 10.0150

CABLE COUPLER HOODS

	Profile	Size of Entry Sta		Standard G	Standard Grey Coating		oating (EP)
	Frome	PG	NPT	PG Part #	NPT Part #	PG Part #	NPT Part #
Dust Cover- 10.0150	Standard	13.5	1/2"	10.0140	10.0140 NP	-	-
	Profile	16	1/2"	10.0240	10.0240 NP	70.0110	70.0110 NP
	High	21	3/4"	70.0102	70.0102 NP	70.0112	70.0112 NP
	Profile	29	1"	70.0104	70.0104 NP	70.0114	70.0114 NP

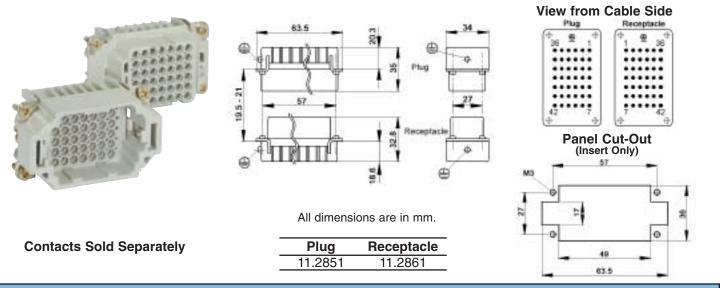
398

877-799-5277 • www.lappcanada.com

EPIC[®] CONNECTORS HDD 42 Plugs & Receptacles



CRIMP TERMINATED: MACHINE CONTACT INSERTS



MACHINE CONTACTS: DIAMETER 1.6 MM





2	21.6
1	



	Bags of 100										
		Silv	ver	Go	bld	Stripping	Cross Section				
mm ²	AWG	Pin	Socket	Pin	Socket	Length (mm)	Characteristic				
0.14 - 0.37	26 - 22	13.1620	13.1630	13.1625	13.1635	8	1				
0.5	20	13.1621	13.1631	13.1626	13.1636	8	2				
0.75 - 1.0	18	13.1622	13.1632	13.1627	13.1637	8	3				
1.5	16	13.1623	13.1633	13.1628	13.1638	8	4				
2.5	14	13.1624	13.1634	13.1629	13.1639	5.8	5				

Part number= 1 contact



MATING COMPONENTS

HDD 42 Plugs & Receptacles fit into EPIC[®] HBE 10 Housings. A quick reference for the mating components is shown. Diagrams are located in the HBE Section of the catalog (Page 283). Please note that metric parts are available.

877-799-5277 • www.lappcanada.com



HBE 10 Housings: Single Lever on Base for HDD 42 Inserts





HOODS

STANDARD PROFILE

Position of	Size o	f Entry	Standard G	irey Coating	Black Co	oating (EP)				
Cable Entry	PG	NPT	PG Part #	NPT Part #	PG Part #	NPT Part #				
Top Entry	16 1/2"		10.0409	10.0409 NP	70.0490	70.0490 NP				
	21	3/4"	10.0407	10.0407 NP	70.0496	70.0496 NP				
Side Entry	16 1/2"		10.0429	10.0429 NP	70.0590	70.0590 NP				
	21	3/4"	10.0428	10.0428 NP	70.0596	70.0596 NP				
	HIGH PROFILE									
Position of	Size o	f Entry	Standard G	irey Coating	Black Coating (EP)					
Cable Entry	PG	NPT	PG Part #	NPT Part #	PG Part #	NPT Part #				
Top Entry	21	3/4"	70.0442	70.0442 NP	70.0492	70.0492 NP				
	29	1"	70.0444	70.0444 NP	70.0494	70.0494 NP				
Side Entry	21	3/4"	70.0542	70.0542 NP	70.0592	70.0592 NP				
	29	1"	70.0544	70.0544 NP	70.0594	70.0594 NP				



PANEL MOUNT BASES

Description	Standard Grey Coating	Black Coating (EP)
Without Dust Cover	10.0329	70.0327
With Dust Cover	10.0339	70.0337

SURFACE MOUNT BASES

STANDARD PROFILE





STANDARD FROTTEL								
# of	Size o	f Entry	Standard G	irey Coating	Black Coating (EP)			
Entries	PG	NPT	PG Part #	NPT Part #	PG Part #	NPT Part #		
2 Entries	16	1/2"	10.0359	10.0359 NP	70.0630	70.0630 NP		
1 Entry	16	1/2"	10.0349	10.0349 NP	70.0620	70.0620 NP		
	21	3/4"	10.0347	10.0347 NP	-	-		
2 Entries with	16	1/2"	10.0389	10.0389 NP	70.0670	70.0670 NP		
dust cover	-	-	-	-	-	-		
1 Entry with	16	1/2"	10.0369	10.0369 NP	70.0660	70.0660 NP		
dust cover	-	-	-	-	-	-		

HIGH PROFILE

# of	Size of Entry		Standard G	irey Coating	Black Coating (EP)	
Entries	PG	NPT	PG Part #	NPT Part #	PG Part #	NPT Part #
2 Entries	21	3/4"	70.0612	70.0612 NP	70.0632	70.0632 NP
	29	1"	70.0614	70.0614 NP	70.0634	70.0634 NP
1 Entry	21	3/4"	70.0602	70.0602 NP	70.0622	70.0622 NP
	29	1"	70.0604	70.0604 NP	70.0624	70.0624 NP
2 Entries with	21	3/4"	70.0652	70.0652 NP	70.0672	70.0672 NP
dust cover	29	1"	70.0654	70.0654 NP	70.0674	70.0674 NP
1 Entry with	21	3/4"	70.0642	70.0642 NP	70.0662	70.0662 NP
dust cover	29	1"	70.0644	70.0644 NP	70.0664	70.0664 NP

CABLE COUPLER HOODS

Profile	Size of Entry		Standard Grey Coating		Black Coating (EP)	
FIONE	PG	NPT	PG Part #	NPT Part #	PG Part #	NPT Part #
Standard	16	1/2"	10.0469	10.0469 NP	70.0430	70.0430 NP
Profile	21	3/4"	70.0422	70.0422 NP	70.0432	70.0432 NP
High	21	3/4"	70.0424	70.0424 NP	70.0434	70.0434 NP
Profile	29	1"	70.0426	70.0426 NP	70.0436	70.0436 NP

400 $\mathbf{\Theta}$ 877-799-5277 • www.lappcanada.com

HBE 10 Housings: Double Levers on Base for HDD 42 Inserts



HOODS

STANDARD PROFILE



Position of	Size o	Size of Entry Standard Grey Coating				Black Coating (EP)	
Cable Entry	PG	NPT	PG Part #	NPT Part #	PG Part #	NPT Part #	
Top Entry	16	1/2"	10.0400	10.0400 NP	70.0510	70.0510 NP	
	21	3/4"	10.0401	10.0401 NP	70.0512	70.0512 NP	
Side Entry	16	1/2"	10.0420	10.0420 NP	70.0530	70.0530 NP	
	21	3/4"	10.0421	10.0421 NP	70.0532	70.0532 NP	
			HIGH PR	OFILE			
Position of	Size o	f Entry	Standard Grey Coating		Black Coating (EP)		
Cable Entry	PG						
	PG	NPT	PG Part #	NPT Part #	PG Part #	NPT Part #	
Top Entry	21	NPT 3/4"	PG Part # 70.0504	NPT Part # 70.0504 NP	PG Part # 70.0514	NPT Part # 70.0514 NP	
Top Entry							
Top Entry Side Entry	21	3/4"	70.0504	70.0504 NP	70.0514	70.0514 NP	



PANEL MOUNT BASES

Description	Standard Grey Coating	Black Coating (EP)	
Without Dust Cover	10.0320	70.0325	





SURFACE MOUNT BASES

STANDARD PROFILE

# of	Size of Entry		ry Standard Grey Coating		Black Coating (EP)	
Entries	PG	NPT	PG Part #	NPT Part #	PG Part #	NPT Part #
2 Entries	16	1/2"	10.0350	10.0350 NP	70.0380	70.0380 NP
1 Entry	16	1/2"	10.0340	10.0340 NP	70.0370	70.0370 NP

HIGH PROFILE

# of	Size of Entry		Standard Grey Coating		Black Coating (EP)	
Entries	PG	NPT	PG Part #	NPT Part #	PG Part #	NPT Part #
2 Entries	21	3/4"	70.0362	70.0362 NP	70.0382	70.0382 NP
	29	1"	70.0364	70.0364 NP	70.0384	70.0384 NP
1 Entry	21	3/4"	70.0352	70.0352 NP	70.0372	70.0372 NP
	29	1"	70.0354	70.0354 NP	70.0374	70.0374 NP



CABLE COUPLER HOODS

Profile	Size of Entry		Standard Grey Coating		Black Coating (EP)	
FIOINE	PG	NPT	PG Part #	NPT Part #	PG Part #	NPT Part #
Standard	16	1/2"	10.0460	10.0460 NP	70.0410	70.0410 NP
Profile	21	3/4"	70.0402	70.0402 NP	70.0412	70.0412 NP
High	16	1/2"	70.0404	70.0404 NP	70.0414	70.0414 NP
Profile	21	3/4"	70.0406	70.0406 NP	70.0416	70.0416 NP

877-799-5277 • www.lappcanada.com



 877-799-5277 • www.lappcanada.com
 Image: Constant of the second seco

EPIC[®] CONNECTORS

HBE 10 Housings: Double Levers on Hood for HDD 42 Inserts





HOODS

STANDARD PROFILE

Position of	Size of Entry				Black Coating (EP)	
Cable Entry	PG	NPT	PG Part #	NPT Part #	PG Part #	NPT Part #
Top Entry	16	1/2"	10.0410	10.0410 NP	70.0560	70.0560 NP
Side Entry	16	1/2"	10.0450	10.0450 NP	70.0580	70.0580 NP

HIGH PROFILE

Position of	Size o	f Entry	Standard Grey Coating		Black Coating (EP)	
Cable Entry	PG	NPT	PG Part #	NPT Part #	PG Part #	NPT Part #
Top Entry	21 29	3/4" 1"	70.0552 70.0554	70.0552 NP 70.0554 NP	70.0562 70.0564	70.0562 NP 70.0564 NP
Side Entry	29	3/4"	70.0554	70.0554 NP	70.0582	70.0582 NP
	29	1"	70.0574	70.0574 NP	70.0584	70.0584 NP



PANEL MOUNT BASES

Description	Standard Grey Coating	Black Coating (EP)
With Dust Cover	10.0330	70.0335

SURFACE MOUNT BASES

STANDARD PROFILE

# of	Size o	f Entry	Standard G	irey Coating	Black Coating (EP)		
Entries	PG	NPT	PG Part #	NPT Part #	PG Part #	NPT Part #	
2 Entries	16	1/2"	10.0380	10.0380 NP	70.0480	70.0480 NP	
1 Entry	16	1/2"	10.0360	10.0360 NP	70.0470	70.0470 NP	

HIGH PROFILE

# of	Size o	f Entry	Standard G	irey Coating	Black Coating (EP)		
Entries	PG	NPT	PG Part #	NPT Part #	PG Part #	NPT Part #	
2 Entries	21	3/4"	70.0462	70.0462 NP	70.0482	70.0482 NP	
	29	1"	70.0464	70.0464 NP	70.0484	70.0484 NP	
1 Entry	21	3/4"	70.0452	70.0452 NP	70.0472	70.0472 NP	
	29	1"	70.0454	70.0454 NP	70.0474	70.0474 NP	

DUST COVERS WITH ATTACHMENT STRING

Material: Thermoplastic Resin



	Part #
Dust cover with single lever for HBE 10 Hoods	10.0486
Dust cover with single lever bolts for HBE 10 Panel Mount or Surface Mount Base/ Cable Coupler Hood	10.0487
Dust cover with double levers and gasket for HBE 10 Hoods	10.0485
Dust cover with double lever bolts for HBE 10 Panel Mount or Surface Mount Base/ Cable Coupler Hood	10.0470
Dust cover with double lever bolts and gasket for HBE 10 Hoods	10.0471

877-799-5277 • www.lappcanada.com

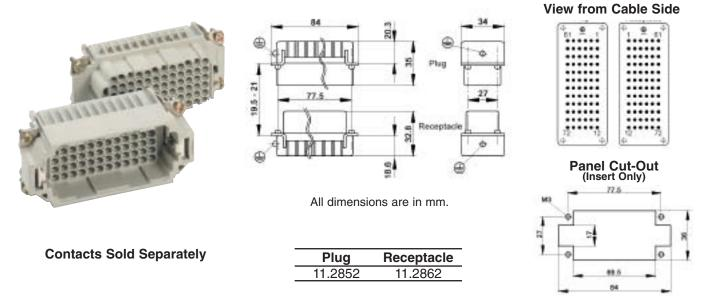
Temperature:

-40°C to 125°C

EPIC[®] CONNECTORS HDD 72 Plugs & Receptacles



CRIMP TERMINATED: MACHINE CONTACT INSERTS



MACHINE CONTACTS: DIAMETER 1.6 MM

21.0





E.	
	 -

	Bags of 100											
		Silv	ver	Go	bld	Stripping	Cross Section					
mm ²	AWG	Pin	Socket	Pin	Socket	Length (mm)	Characteristic					
0.14 - 0.37	26 - 22	13.1620	13.1630	13.1625	13.1635	8	1					
0.5	20	13.1621	13.1631	13.1626	13.1636	8	2					
0.75 - 1.0	18	13.1622	13.1632	13.1627	13.1637	8	3					
1.5	16	13.1623	13.1633	13.1628	13.1638	8	4					
2.5	14	13.1624	13.1634	13.1629	13.1639	5.8	5					

Part number= 1 contact



MATING COMPONENTS

HDD 72 Plugs & Receptacles fit into EPIC[®] HBE 16 Housings. A quick reference for the mating components is shown. Diagrams are located in the HBE Section of the catalog (Page 293). Please note that metric parts are available.

877-799-5277 • www.lappcanada.com



EPIC[®] CONNECTORS

HBE 16 Housings: Single Lever on Base for HDD 72 Inserts





HOODS

STANDARD PROFILE										
Position of	Size of Entry		Standard G	irey Coating	Black Coating (EP)					
Cable Entry	PG	NPT	PG Part #	NPT Part #	PG Part #	NPT Part #				
Top Entry	21	3/4"	10.0809	10.0809 NP	70.0990	70.0990 NP				
	29	1"	10.0909	10.0909 NP	-	-				
Side Entry	21	3/4"	10.0829	10.0829 NP	70.1090	70.1090 NP				
	29	1"	10.0929	10.0929 NP	-	-				
HIGH PROFILE										

Position of	Position of Size of Entry			irey Coating	Black Coating (EP)		
Cable Entry	PG	NPT	PG Part #	NPT Part #	PG Part #	NPT Part #	
Top Entry	21	3/4"	70.0942	70.0942 NP	70.0992	70.0992 NP	
	29	1"	70.0944	70.0944 NP	70.0994	70.0994 NP	
Side Entry	21	3/4"	70.1042	70.1042 NP	70.1092	70.1092 NP	
	29	1"	70.1044	70.1044 NP	70.1094	70.1094 NP	



PANEL MOUNT BASES

Description	Standard Grey Coating	Black Coating (EP)	
Without Dust Cover	10.0729	70.0827	
With Dust Cover	10.0739	70.0837	

SURFACE MOUNT BASES

STANDARD PROFILE

# of	Size o	Size of Entry Standard Grey Coating			Black Coating (EP)		
Entries	PG	NPT	PG Part #	NPT Part #	PG Part #	NPT Part #	
2 Entries	21	3/4"	10.0759	10.0759 NP	70.1130	70.1130 NP	
1 Entry	21	3/4"	10.0749	10.0749 NP	70.1120	70.1120 NP	
2 Entries with	21	3/4"	10.0789	10.0789 NP	70.1170	70.1170 NP	
dust cover	-	-	-	-	-	-	
1 Entry with	21	3/4"	10.0769	10.0769 NP	70.1160	70.1160 NP	
dust cover	-	-	-	-	-	-	



HIGH PROFILE											
# of	Size o	f Entry	Standard G	irey Coating	Black Co	oating (EP)					
Entries	PG	NPT	PG Part #	NPT Part #	PG Part #	NPT Part #					
2 Entries	21	3/4"	70.1112	70.1112 NP	70.1132	70.1132 NP					
	29	1"	70.1114	70.1114 NP	70.1134	70.1134 NP					
1 Entry	21	3/4"	70.1102	70.1102 NP	70.1122	70.1122 NP					
	29	1"	70.1104	70.1104 NP	70.1124	70.1124 NP					
2 Entries with	21	3/4"	70.1152	70.1152 NP	70.1172	70.1172 NP					
dust cover	29	1"	70.1154	70.1154 NP	70.1174	70.1174 NP					
1 Entry with	21	3/4"	70.1142	70.1142 NP	70.1162	70.1162 NP					
dust cover	29	1"	70.1144	70.1144 NP	70.1164	70.1164 NP					
		-									

CABLE COUPLER HOODS

Profile	Size of Entry		Standard G	irey Coating	Black Coating (EP)		
FIOINE	PG	NPT	PG Part #	NPT Part #	PG Part #	NPT Part #	
Standard	21	3/4"	10.0869	10.0869 NP	70.0930	70.0930 NP	
Profile	29	1"	10.0969	10.0969 NP	-	-	
High	21	3/4"	70.0922	70.0922 NP	70.0932	70.0932 NP	
Profile	29	1"	70.0924	70.0924 NP	70.0934	70.0934 NP	



877-799-5277 • www.lappcanada.com

HBE 16 Housings: Double Levers on Base for HDD 72 Inserts



HOODS



STANDARD PROFILE											
Position of	Size o	f Entry	Standard G	irey Coating	g Black Coating (EP)						
Cable Entry	PG	NPT	PG Part #	NPT Part #	PG Part #	NPT Part #					
Top Entry	21	3/4"	10.0800	10.0800 NP	70.1010	70.1010 NP					
	29	1"	10.0900	10.0900 NP	-	-					
Side Entry	21	3/4"	10.0820	10.0820 NP	70.1030	70.1030 NP					
	29	1"	10.0920	10.0920 NP	-						

HIGH PROFILE

Position of	Size o	f Entry	Standard G	irey Coating	Black Coating (EP)		
Cable Entry	PG	NPT	PG Part #	NPT Part #	PG Part #	NPT Part #	
Top Entry	21	3/4"	70.1002	70.1002 NP	70.1012	70.1012 NP	
	29	1"	70.1004	70.1004 NP	70.1014	70.1014 NP	
Side Entry	21	3/4"	70.1022	70.1022 NP	70.1032	70.1032 NP	
	29	1"	70.1024	70.1024 NP	70.1034	70.1034 NP	



PANEL MOUNT BASES

Description	Standard Grey Coating	Black Coating (EP)
Without Dust Cover	10.0720	70.0825

SURFACE MOUNT BASES

STANDARD PROFILE

# of	Size of Entry		Standard G	irey Coating	Black Coating (EP)		
Entries	PG	NPT	PG Part #	NPT Part #	PG Part #	NPT Part #	
2 Entries	21	3/4"	10.0750	10.0750 NP	70.0880	70.0880 NP	
1 Entry	21	3/4"	10.0740	10.0740 NP	70.0870	70.0870 NP	

HIGH PROFILE

# of	Size o	f Entry	Standard G	irey Coating	Black Coating (EP)		
Entries	PG	NPT	PG Part #	NPT Part #	PG Part #	NPT Part #	
2 Entries	21	3/4"	70.0862	70.0862 NP	70.0882	70.0882 NP	
	29	1"	70.0864	70.0864 NP	70.0884	70.0884 NP	
1 Entry	21	3/4"	70.0852	70.0852 NP	70.0872	70.0872 NP	
	29	1"	70.0854	70.0854 NP	70.0874	70.0874 NP	



CABLE COUPLER HOODS

Profile	Size of Entry		Standard G	irey Coating	Black Coating (EP)		
FIOIne	PG	NPT	PG Part #	NPT Part #	PG Part #	NPT Part #	
Standard	21	3/4"	10.0860	10.0860 NP	70.0910	70.0910 NP	
Profile	29	1"	10.0960	10.0960 NP	-	-	
High	21	3/4"	70.0902	70.0902 NP	70.0912	70.0912 NP	
Profile	29	1"	70.0904	70.0904 NP	70.0914	70.0914 NP	

877-799-5277 • www.lappcanada.com



EPIC® CONNECTORS HBE 16 Housings: Double Levers on Hood for HDD 72 Inserts





HOODS

STANDARD PROFILE											
Position of	Size of Entry		Standard G	irey Coating	Black Coating (EP)						
Cable Entry	PG	NPT	PG Part #	NPT Part #	PG Part #	NPT Part #					
Top Entry	21	3/4"	10.0810	10.0810 NP	70.1060	70.1060 NP					
	29	1"	10.0910	10.0910 NP	-	-					
Side Entry	21	3/4"	10.0830	10.0830 NP	70.1080	70.1080 NP					
	29	1"	10.0930	10.0930 NP	-						

HIGH PROFILE

Position of	Size o	f Entry	Standard G	irey Coating	Black Coating (EP)		
Cable Entry	PG	NPT	PG Part #	NPT Part #	PG Part #	NPT Part #	
Top Entry	21	3/4"	70.1052	70.1052 NP	70.1062	70.1062 NP	
	29	1"	70.1054	70.1054 NP	70.1064	70.1064 NP	
Side Entry	21	3/4"	70.1072	70.1072 NP	70.1082	70.1032 NP	
	29	1"	70.1074	70.1074 NP	70.1084	70.1034 NP	

PANEL MOUNT BASES

Description	Standard Grey Coating	Black Coating (EP)	
Without Dust Cover	10.0731	-	
With Dust Cover	10.0730	70.0835	

SURFACE MOUNT BASES

# of	Size of Entry		Standard G	irey Coating	Black Coating (EP)	
Entries	PG	NPT	PG Part #	NPT Part #	PG Part #	NPT Part #
2 Entries	21	3/4"	70.0960	70.0960 NP	70.0980	70.0980 NP
1 Entry	21	3/4"	10.0760	10.0760 NP	70.0970	70.0970 NP
2 Entries with	21	3/4"	70.0962	70.0962 NP	70.0982	70.0982 NP
dust cover	29	1"	70.0964	70.0964 NP	70.0984	70.0984 NP
1 Entry with	21	3/4"	70.0952	70.0952 NP	70.0972	70.0972 NP
dust cover	29	1"	70.0954	70.0954 NP	70.0974	70.0974 NP

DUST COVERS WITH ATTACHMENT STRING



406

Material: Thermoplastic Resin

Temperature:

e: -40°C to 125°C

	Part #
Dust cover with single lever for HBE 16 Hoods	10.0886
Dust cover with single lever bolts for HBE 16 Panel Mount or	10.0887
Surface MountBase/ Cable Coupler Hood	
Dust cover with double levers and gasket for HBE 16 Hoods	10.0885
Dust cover with double lever bolts for HBE 16 Panel Mount or Surface MountBase/ Cable Coupler Hood	10.0870
Dust cover with double lever bolts and gasket for HBE 16 Hoods	10.0871



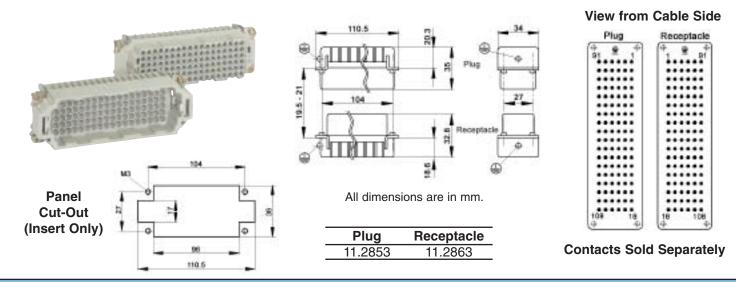


877-799-5277 • www.lappcanada.com

EPIC[®] CONNECTORS HDD 108 Plugs & Receptacles



CRIMP TERMINATED: MACHINE CONTACT INSERTS



MACHINE CONTACTS: DIAMETER 1.6 MM









	Bags of 100											
		Silv	ver	Go	bld	Stripping	Cross Section					
mm²	AWG	Pin	Socket	Pin	Socket	Length (mm)	Characteristic					
0.14 - 0.37	26 - 22	13.1620	13.1630	13.1625	13.1635	8	1					
0.5	20	13.1621	13.1631	13.1626	13.1636	8	2					
0.75 - 1.0	18	13.1622	13.1632	13.1627	13.1637	8	3					
1.5	16	13.1623	13.1633	13.1628	13.1638	8	4					
2.5	14	13.1624	13.1634	13.1629	13.1639	5.8	5					

Part number= 1 contact



MATING COMPONENTS

HDD 108 Plugs & Receptacles fit into EPIC[®] HBE 24 Housings. A quick reference for the mating components is shown. Diagrams are located in the HBE Section of the catalog (Page 303). Please note that metric parts are available.

877-799-5277 • www.lappcanada.com



HBE 24 Housings: Single Lever on Base for HDD 108 Inserts





HOODS

STANDARD PROFILE

Position of	Size o	f Entry	Standard G	rey Coating	Black Coating (EP)	
Cable Entry	PG	NPT	PG Part #	NPT Part #	PG Part #	NPT Part #
Top Entry	21	3/4"	10.1219	10.1219 NP	70.1490	70.1490 NP
	29	1"	10.1119	10.1119 NP	70.1492	70.1492 NP
Side Entry	21	3/4"	10.1139	10.1139 NP	70.1590	70.1590 NP
	29	1"	10.1239	10.1239 NP	70.1592	70.1592 NP

HIGH PROFILE

Position of	Size of Entry		Standard Grey Coating		Black Coating (EP)	
Cable Entry	PG	NPT	PG Part #	NPT Part #	PG Part #	NPT Part #
Top Entry	21	3/4"	70.1444	70.1444 NP	70.1494	70.1494 NP
	29	1"	70.1446	70.1446 NP	70.1496	70.1496 NP
Side Entry	21	3/4"	70.1544	70.1544 NP	70.1594	70.1594 NP
	29	1"	70.1546	70.1546 NP	70.1596	70.1596 NP



PANEL MOUNT BASES

Description	Standard Grey Coating	Black Coating (EP)	
Without Dust Cover	10.1029	70.1327	
With Dust Cover	10.1039	70.1337	

SURFACE MOUNT BASES

STANDARD PROFILE

# of	Size o	f Entry	Standard G	irey Coating	Black Coating (EP)		
Entries	PG	NPT	PG Part #	NPT Part #	PG Part #	NPT Part #	
2 Entries	21	3/4"	10.1059	10.1059 NP	70.1630	70.1630 NP	
1 Entry	21	3/4"	10.1049	10.1049 NP	70.1620	70.1620 NP	
2 with cover	21	3/4"	10.1099	10.1099 NP	70.1670	70.1670 NP	
1 with cover	21	3/4"	10.1079	10.1079 NP	70.1660	70.1660 NP	



HIGH PROFILE

# of	Size o	f Entry	Standard G	irey Coating	Black Coating (EP)	
Entries	PG	NPT	PG Part #	NPT Part #	PG Part #	NPT Part #
2 Entries	21	3/4"	70.1612	70.1612 NP	70.1632	70.1632 NP
	29	1"	70.1614	70.1614 NP	70.1634	70.1634 NP
1 Entry	21	3/4"	70.1602	70.1602 NP	70.1622	70.1622 NP
	29	1"	70.1604	70.1604 NP	70.1624	70.1624 NP
2 Entries with	21	3/4"	70.1652	70.1652 NP	70.1672	70.1672 NP
dust cover	29	1"	70.1654	70.1654 NP	70.1674	70.1674 NP
1 Entry with	21	3/4"	70.1642	70.1642 NP	70.1662	70.1662 NP
dust cover	29	1"	70.1644	70.1644 NP	70.1664	70.1664 NP



CABLE COUPLER HOODS

Profile	Size of Entry		Standard G	irey Coating	Black Coating (EP)	
FIOINE	PG		PG Part #	NPT Part #	PG Part #	NPT Part #
Standard	21	3/4"	10.1279	10.1279 NP	70.1430	70.1430 NP
Profile	29	1"	10.1179	10.1179 NP	70.1432	70.1432 NP
High	21	3/4"	70.1424	70.1424 NP	70.1434	70.1434 NP
Profile	29	1"	70.1426	70.1426 NP	70.1436	70.1436 NP

408 \mathbf{C}

877-799-5277 • www.lappcanada.com

HBE 24 Housings: Double Levers on Base for HDD 108 Inserts



HOODS



STANDARD PROFILE

Position of	Size o	f Entry	Standard G	irey Coating	Black Coating (EP)	
Cable Entry	PG	NPT	PG Part #	NPT Part #	PG Part #	NPT Part #
Top Entry	21	3/4"	10.1210	10.1210 NP	70.1510	70.1510 NP
	29	1"	10.1110	10.1110 NP	70.1512	70.1512 NP
Side Entry	21	3/4"	10.1130	10.1130 NP	70.1530	70.1530 NP
	29	1"	10.1230	10.1230 NP	70.1532	70.1532 NP

HIGH PROFILE

Position of	Size o	f Entry	Standard G	irey Coating	Black Coating (EP)	
Cable Entry	PG	NPT	PG Part #	NPT Part #	PG Part #	NPT Part #
Top Entry	21	3/4"	70.1504	70.1504 NP	70.1514	70.1514 NP
	29	1"	70.1506	70.1506 NP	70.1516	70.1516 NP
Side Entry	21	3/4"	70.1524	70.1524 NP	70.1534	70.1534 NP
	29	1"	70.1526	70.1526 NP	70.1536	70.1536 NP



PANEL MOUNT BASES

Description	Standard Grey Coating	Black Coating (EP)
Without Dust Cover	10.1020	70.1325

SURFACE MOUNT BASES

STANDARD PROFILE

# of	Size o	f Entry	Standard G	irey Coating	Black Coating (EP)	
Entries	PG	NPT	PG Part #	NPT Part #	PG Part #	NPT Part #
2 Entries	21	3/4"	10.1050	10.1050 NP	70.1380	70.1380 NP
1 Entry	21	3/4"	10.1040	10.1040 NP	70.1370	70.1370 NP

HIGH PROFILE

# of	Size o	f Entry	Standard G	irey Coating	Black Coating (EP)	
Entries	PG	NPT	PG Part #	NPT Part #	PG Part #	NPT Part #
2 Entries	21	3/4"	70.1362	70.1362 NP	70.1382	70.1382 NP
	29	1"	70.1364	70.1364 NP	70.1384	70.1384 NP
1 Entry	21	3/4"	70.1352	70.1352 NP	70.1372	70.1372 NP
	29	1"	70.1354	70.1354 NP	70.1374	70.1374 NP



CABLE COUPLER HOODS

Profile	Size of Entry		Standard G	irey Coating	Black Coating (EP)	
FIONE	PG NPT		PG Part #	NPT Part #	PG Part #	NPT Part #
Standard	21	3/4"	10.1270	10.1270 NP	70.1410	70.1410 NP
Profile	29	1"	10.1170	10.1170 NP	70.1412	70.1412 NP
High	21	3/4"	70.1404	70.1404 NP	70.1414	70.1414 NP
Profile	29	1"	70.1406	70.1406 NP	70.1416	70.1416 NP

877-799-5277 • www.lappcanada.com



EPIC® CONNECTORS HBE 24 Housings: Double Levers on Hood for HDD 108 Inserts





	STANDARD PROFILE										
Position of	Size of Entry		Standard G	rey Coating	Black Coating (EP)						
Cable Entry	PG	NPT	PG Part #	NPT Part #	PG Part #	NPT Part #					
Top Entry	21	3/4"	10.1220	10.1220 NP	70.1560	70.1560 NP					
	29	1"	10.1120	10.1120 NP	70.1562	70.1562 NP					
Side Entry	21	3/4"	10.1140	10.1140 NP	70.1580	70.1580 NP					
	29	1"	10.1240	10.1240 NP	70.1582	70.1582 NP					

STANDARD PROFILE

HIGH	DD	OEI	
IIGH	- E D		

Position of	Size o	f Entry	Standard G	irey Coating	Black Coating (EP)		
Cable Entry	PG	NPT	PG Part #	NPT Part #	PG Part #	NPT Part #	
Top Entry	21	3/4"	70.1554	70.1554 NP	70.1564	70.1564 NP	
	29	1"	70.1556	70.1556 NP	70.1566	70.1566 NP	
Side Entry	21	3/4"	70.1574	70.1574 NP	70.1584	70.1584 NP	
	29	1"	70.1576	70.1576 NP	70.1586	70.1586 NP	

PANEL MOUNT BASES

Description	Standard Grey Coating	Black Coating (EP)
With Dust Cover	10.1030	70.1335
Without Dust Cover	10.1031	-

SURFACE MOUNT BASES

# of	Size o	f Entry	Standard G	irey Coating	Black Coating (EP)	
Entries	PG	NPT	PG Part #	NPT Part #	PG Part #	NPT Part #
2 Entries	21	3/4"	10.1090	10.1090 NP	70.1480	70.1480 NP
1 Entry	21	3/4"	10.1070	10.1070 NP	70.1470	70.1470 NP
2 Entries with	21	3/4"	70.1462	70.1462 NP	70.1482	70.1482 NP
dust cover	29	1"	70.1464	70.1464 NP	70.1484	70.1484 NP
1 Entry with	21	3/4"	70.1452	70.1452 NP	70.1472	70.1472 NP
dust cover	29	1"	70.1454	70.1454 NP	70.1474	70.1474 NP

DUST COVERS WITH ATTACHMENT STRING

Material: Thermoplastic Resin



410

 Part #

 Dust cover with single lever for HBE 24 Hoods
 10.1186

 Dust cover with single lever bolts for HBE 24 Panel Mount or
 10.1187

 Surface Mount Base/ Cable Coupler Hood
 10.1195

 Dust cover with double levers and gasket for HBE 24 Panel Mount or
 10.1195

 Surface Mount Base/ Cable Coupler Hood
 10.1180

 Surface Mount Base/ Cable Coupler Hood
 10.1180

 Dust cover with double lever bolts for HBE 24 Panel Mount or
 10.1180

 Surface Mount Base/ Cable Coupler Hood
 10.1181





Temperature:

-40°C to 125°C

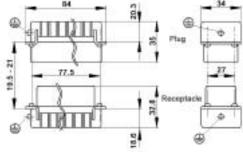
EPIC[®] CONNECTORS HDD 144 Plugs & Receptacles



CRIMP TERMINATED: MACHINE CONTACT INSERTS




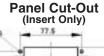
Contacts Sold Separately

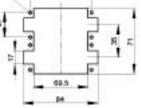


All dimensions are in mm.

	Plug	Receptacle
#1-72	11.2852	11.2862
#73-144	11.2854	11.2864



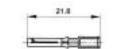




MACHINE CONTACTS: DIAMETER 1.6 MM









	Bags of 100							
		Silver		Gold		Stripping	Cross Section	
mm ²	AWG	Pin	Socket	Pin	Socket	Length (mm)	Characteristic	
0.14 - 0.37	26 - 22	13.1620	13.1630	13.1625	13.1635	8	1	
0.5	20	13.1621	13.1631	13.1626	13.1636	8	2	
0.75 - 1.0	18	13.1622	13.1632	13.1627	13.1637	8	3	
1.5	16	13.1623	13.1633	13.1628	13.1638	8	4	
2.5	14	13.1624	13.1634	13.1629	13.1639	5.8	5	

Part number= 1 contact



MATING COMPONENTS

HDD 144 Plugs & Receptacles fit into EPIC[®] HBE 32 Housings. A quick reference for the mating components is shown. Diagrams are located in the HBE Section of the catalog (Page 313). Please note that metric parts are available.

877-799-5277 • www.lappcanada.com



EPIC® CONNECTORS HBE 32 Housings for HDD 144 Inserts



DOUBLE LEVERS ON BASE



Position of	Size o	f Entry	Standard Grey Coating		
Cable Entry	PG	NPT	PG Part #	NPT Part #	
Top Entry	21	3/4"	10.1330	10.1330 NP	
	29	1"	10.1340	10.1340 NP	
Side Entry	21	3/4"	10.1350	10.1350 NP	
	29	1"	10.1360	10.1360 NP	



# of	Size of Entry		Standard Grey Coating		
Entries	PG	NPT	PG Part #	NPT Part #	
2 Entries	29	1"	10.1380	10.1380 NP	
1 Entry	29	1"	10.1370	10.1370 NP	







Size o	f Entry	Standard C	Grey Coating		
PG	NPT	PG Part #	NPT Part #		
21	3/4"	10.1390	10.1390		
29	1"	10.1395	10.1395 NP		

Dust cover with double lever bolts and attachment string for panel mount or surface mount base or cable coupler hood: 10.1420

DOUBLE LEVERS ON HOOD

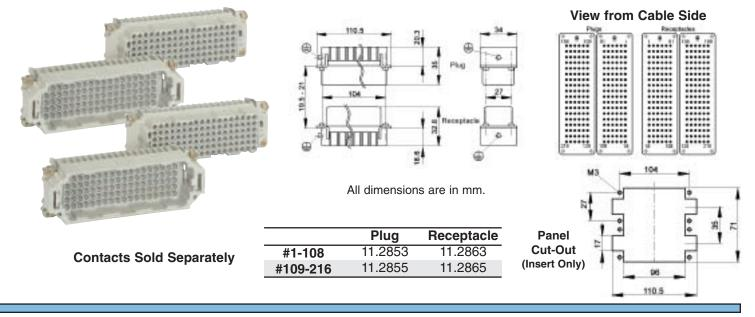




EPIC[®] CONNECTORS HDD 216 Plugs & Receptacles



CRIMP TERMINATED: MACHINE CONTACT INSERTS



MACHINE CONTACTS: DIAMETER 1.6 MM









	Bags of 100							
		Silver		Silver Gold		Stripping	Cross Section	
mm²	AWG	Pin	Socket	Pin	Socket	Length (mm)	Characteristic	
0.14 - 0.37	26 - 22	13.1620	13.1630	13.1625	13.1635	8	1	
0.5	20	13.1621	13.1631	13.1626	13.1636	8	2	
0.75 - 1.0	18	13.1622	13.1632	13.1627	13.1637	8	3	
1.5	16	13.1623	13.1633	13.1628	13.1638	8	4	
2.5	14	13.1624	13.1634	13.1629	13.1639	5.8	5	

Part number= 1 contact



MATING COMPONENTS

HDD 216 Plugs & Receptacles fit into EPIC[®] HBE 48 Housings. A quick reference for the mating components is shown. Diagrams are located in the HBE Section of the catalog (Page 317). Please note that metric parts are available.

877-799-5277 • www.lappcanada.com



HBE 48 Housings for HDD 216 Inserts



HOODS

Position	Size o	of Entry	Standard Grey Coating		
of Entry	PG	NPT	PG Part #	NPT Part #	
Top Entry	29	1"	10.1550	10.1550 NP	
	36	1 1/4"	10.1560	10.1560 NP	
	42	-	10.1570	-	
Side Entry	29	1"	10.1580	10.1580 NP	
	36	1 1/4"	10.1590	10.1590 NP	
	42	-	10.1600	-	

PANEL MOUNT BASES



Without Dust Cover	With Dust Cover with hold down screws and no dust cover bolts	With Dust Cover with hold down screws and dust cover bolts
10.1610	10.1520	10.1525

SURFACE MOUNT BASES



# of Entries	Size of Entry		Standard Grey Coating	
	PG	NPT	PG Part #	NPT Part #
2 Entries	29	1"	10.1660	10.1660 NP
	36	1 1/4"	10.1661	10.1661 NP
1 Entry	29	1"	10.1650	10.1650 NP
•	36	1 1/4"	10.1651	10.1651 NP
2 Entries with	29	1"	10.1680	10.1680 NP
dust cover	36	1 1/4"	10.1681	10.1681 NP
1 Entry with	29	1"	10.1670	10.1670 NP
dust cover	36	1 1/4"	10.1671	10.1671 NP

414

877-799-5277 • www.lappcanada.com

414 **EXAMPLE APP CANADA** 877-799-5277 • www.lappcanada.com Courtesy of Steven Engineering, Inc. • 230 Ryan Way, South San Francisco, CA 94080-6370 • General Inquiries: (800) 670-4183 • www.stevenengineering.com